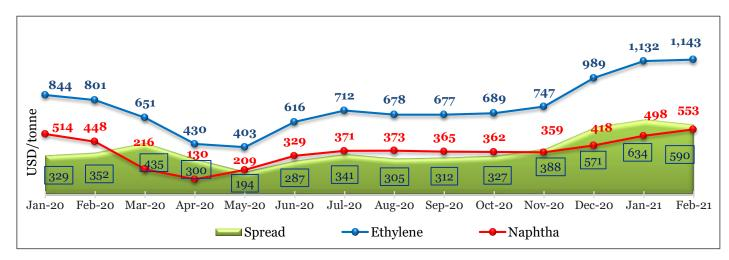
4Q20 Results Investor Presentation



Ethylene – Naphtha spread averaged US\$ 408/ton in 4Q20

- Ethylene-naphtha spread increased by 27% from US\$ 321/ton in 3Q20 to US\$ 408/ton in 4Q20.
- In the last quarter, naphtha-based petrochemical producers enjoyed a relatively steady feedstock cost burden, with average naphtha prices closely tracking easing crude oil through October.
- Naphtha prices in December have moved up from the low levels seen at the start of November in line with crude oil.
- Ethylene markets strengthened to a more balanced position, with shortening supply countering renewed disruption to demand as a second phase of COVID-19.

Monthly Naphtha - Ethylene Spread (CIF MED Spot Prices)



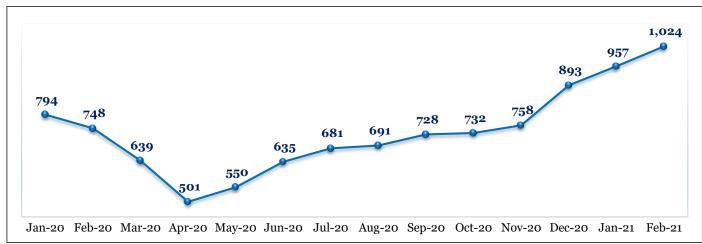
2



PLATTs Index averaged US\$ 796 per ton in 4Q20

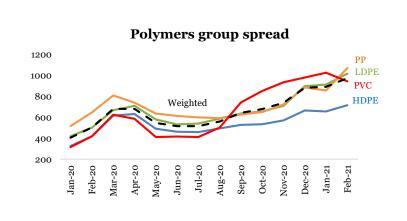
- Platts Index averaged at USD796/ton in 4Q20, suggesting 14% increase M-M and 1% increase Y-Y.
- Thermoplastics prices have continued its increases in the last quarter in 2020. Demand was firm, but trading is hampered by the tightness in supply, increasing freight costs and lack of containers.
- PVC prices has been still dealing with strong price increases as the tightness in supply countries.
- The sharp upturn in butadiene and derivative values flowed swiftly upstream, restoring mixed C4 prices.
- Benzene prices recovered due to low refinery run rates, cracker outages and strong demand in the last quarter.

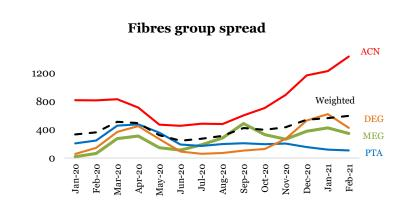
Monthly Average Platts Index

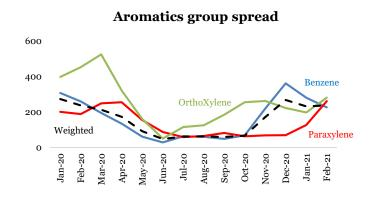


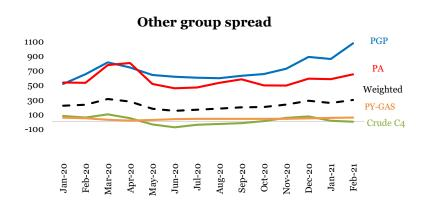


Product group spreads (Over naphtha CIF MED), USD/MT





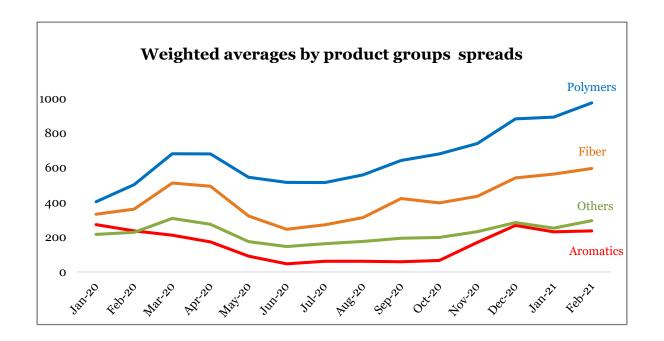




Source: Platts, Company



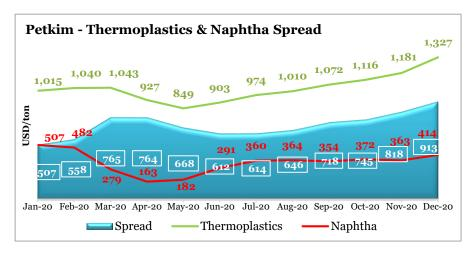
Product groups and overall weighted spread (over naphtha CIF MED), USD/MT

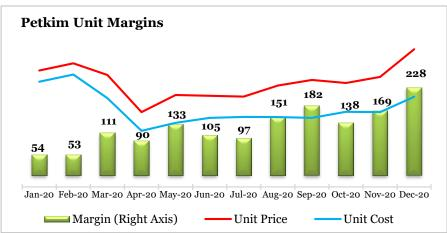


Source: Platts, Company



Feedstock vs. Product Prices

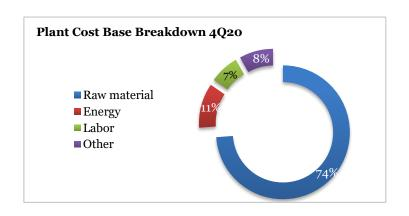


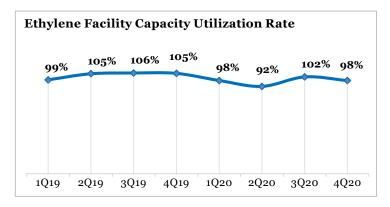


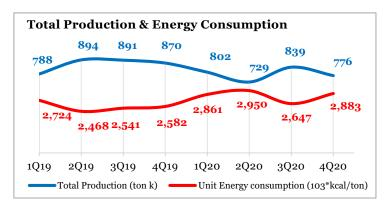
- Petrochemicals market strengthened into towards a more balanced position into quarter four.
- Technical issues in production and bottlenecks in global logistic networks disrupted global supply chains further constrained supply.
- Margins improved driven by higher demand and tight supply. In December, our thermoplastic spread has reached the highest level of the last five years.
- 392Kton naphtha has been supplied from STAR
 Refinery in Q4 and total naphtha procurement from STAR was 1.3mn ton in 2020.
- Thanks to the uninterrupted high quality feedstock procurement from STAR Refinery, we have generate 419Kton sellable production and our ethylene capacity utilization rate was 98% in the fourth quarter.

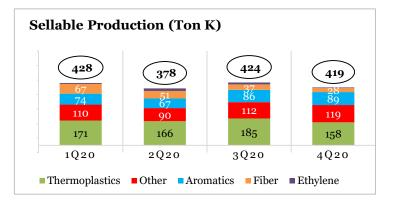


Costs and Operational Efficiency in 4Q20

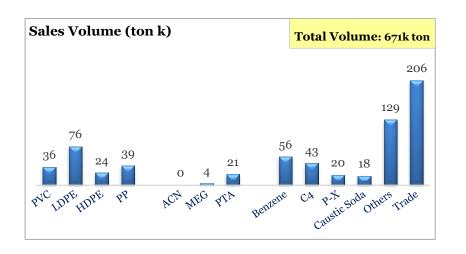


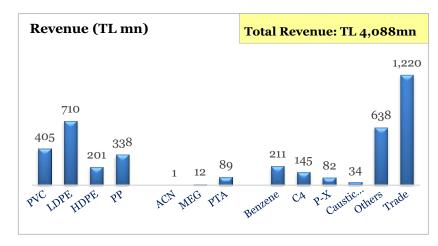


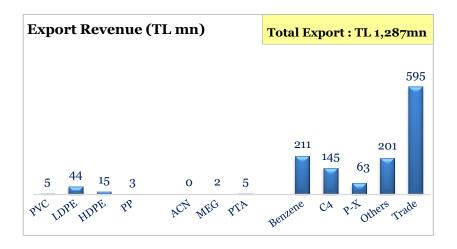




In 4Q20 Petkim achieved TL 4,088mn sales via 671k ton volume



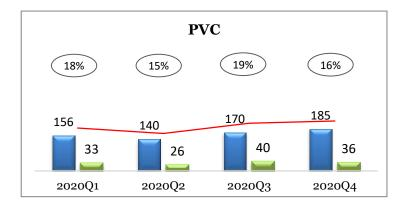


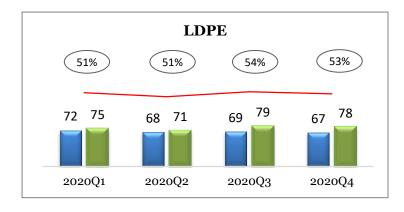


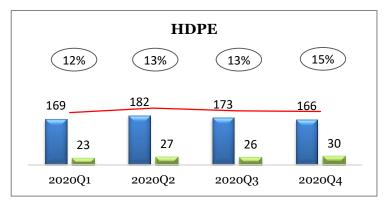


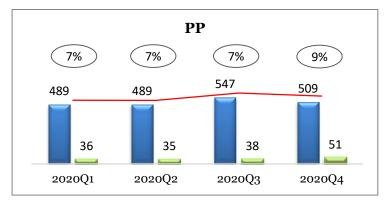
Turkish Market – Thermoplastics

Ton k









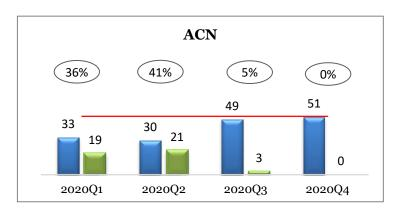


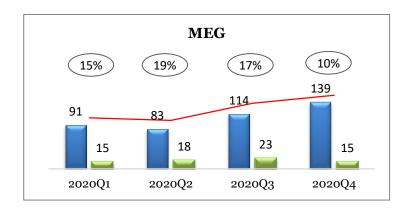
Source: TURKSTAT, Company

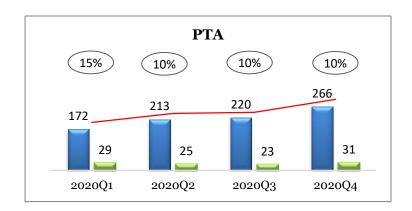


Turkish Market – Fiber Raws

Ton k







Turkey's Import — Domestic Consumption

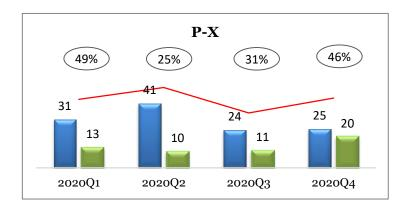
Petkim/Domestic Sale — Domestic Market Share

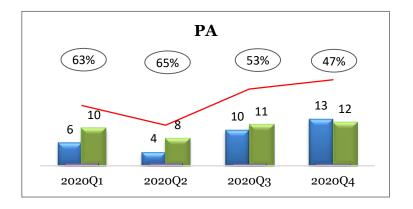
Source: TURKSTAT, Company



Turkish Market – Others

Ton k





Turkey's Import — Domestic Consumption

Petkim/Domestic Sale Domestic Market Share

Source: TURKSTAT, Company



PETKIM 4Q20 Income Statement

TLmn	12M'19	12M'20
Sales	11,672	12,134
Cost of sales	(10,071)	(10,251)
Gross Profit	1,601	1,883
Gross profit %	13.7%	15.5%
Marketing and sales expenses	(96)	(123)
General admin. Expenses	(285)	(344)
R&D Expenses	(25)	(29)
Operating profit	1,195	1,387
Other income / (expenses)	240	308
Financial income	1,695	2,580
Financial expense	(2,080)	(3,004)
Profit before tax	1,049	1,270
Income tax	(51)	(103)
Deferred tax	(63)	(96)
Net Profit / (loss)	936	1,071
Net profit %	8.0%	8.8%
Other	58	106
Depreciation	336	424
EBITDA	1,589	1,916
EBITDA %	13.6%	15.8%

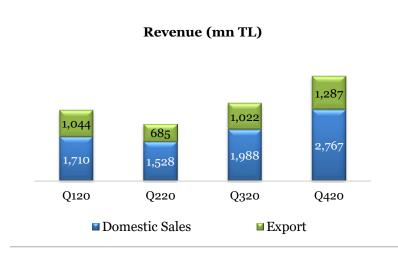


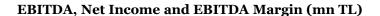
PETKIM 4Q20 Balance Sheet

TL mn	12M19	12M20
Cash and cash equivalents	4,037	5,502
Trade receivables	1,552	1,717
Inventory	929	958
Other receviables	13	4
Other current assets	3,015	3,678
Current assets	9,547	11,860
Non current assets	7,155	8,124
Total Assets	16,702	19,983
Short term borrowings	4,037	4,431
Trade payables	957	1,187
Other payables	134	316
Current liabilities	5,129	5,934
Long term borrowings	4,487	5,719
Other non-current liabilities	524	771
Shareholders' equity	6,562	7,559
Total liabilities	16,702	19,983
Net debt position	-4,297	-4,394
Working Capital	27	-528
Days sales outstanding	49	52
Days payable outstanding	89	114
Days sales of inventory	34	34

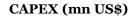


Financial Performance











Net Debt Position (mnTL)





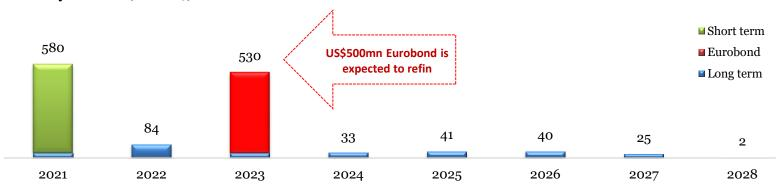
Balance Sheet Analysis

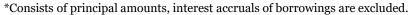
Deposits - by currency



Loan Type	Loan Type	Currency	Outstanding principial (Original currency)	Outstanding principial (USD)
Long-term loan	Investment Credit	EUR	27	33
	Investment Credit	USD	67	67
	Project Finance Loan	USD	187	187
	Eurobond	USD	500	500
Total long-term loan		USD		787
Short-term loan	WC Financing	TRY	9	1
	WC Financing	USD	275	275
Naphtha	Letter of Credits	USD	95	95
Naphtha	Murabaha	USD	178	178
Total short-term loan		USD		549
Total		USD		1,336

Maturity Profile* (mn US\$)





Diversified business profile through ancillary infrastructure and energy investments

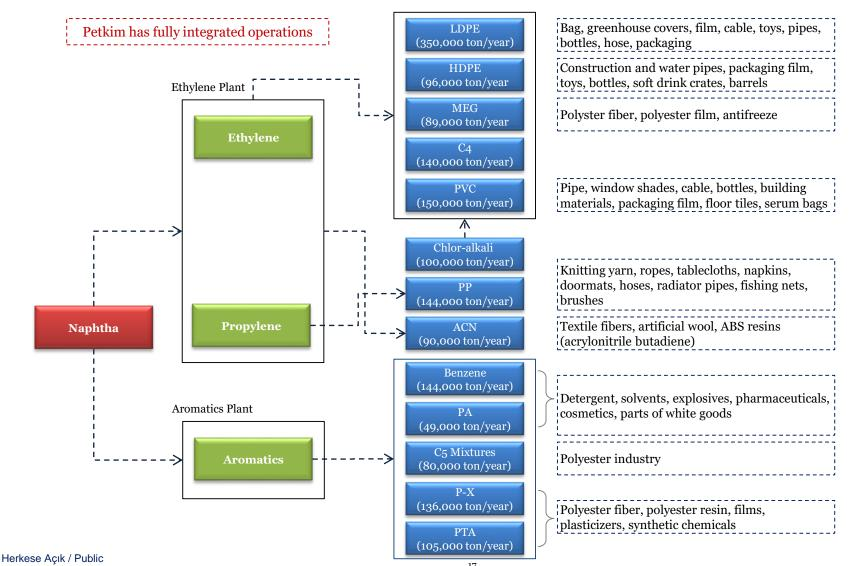
Benefits to Petkim

Description

Turkey's first privately constructed Refinery Lower naphtha procurement costs Replacement of some of the heavy naphtha Target processing capacity of 10m tons p.a. feedstock with Reformate / Mixed-xylene. Owned 60% by SOCAR Turkey, and 40% by Increased stability and quality of feedstock, Azerbaijan Ministry of Economy and Industry supply security, and reduced inventory costs **STAR** Total investment amounts to \$6.3bn. Refinery Upside from sharing services such as maintenance, safety, security, waste disposal and tug boat services STAR expected to become a stable dividend payer over the medium-term Largest container sea port in Western Turkey Stable stream of income that is not correlated to with a 1.5m TEU container handling capacity Petkim's core business Savings on shipments for expansion projects Total construction costs amount to c. \$400m Petlim Petlim has signed a 28-year (+4) concession agreement with Port Operator Owned 70% by Petkim and 30% by Goldman Sachs Contributes to revenue diversification Wind farm located in the Aliaga Peninsula licensed to generate 38 MW of electricity > Plan is to sell the electricity generated to > Petkim has applied for a new license allowing Turkey's national grid, with a guaranteed generation at full capacity of 51 MW tariff The windfarm provides a 22% increase in Windfarm The construction of 17 new turbines, each able to Petkim's electricity generating capacity generate 3 MW of electricity, was completed in Sep-2017 Expected to reduce carbon emissions by 120kt per year Total investment in the windfarm amounts to €55m

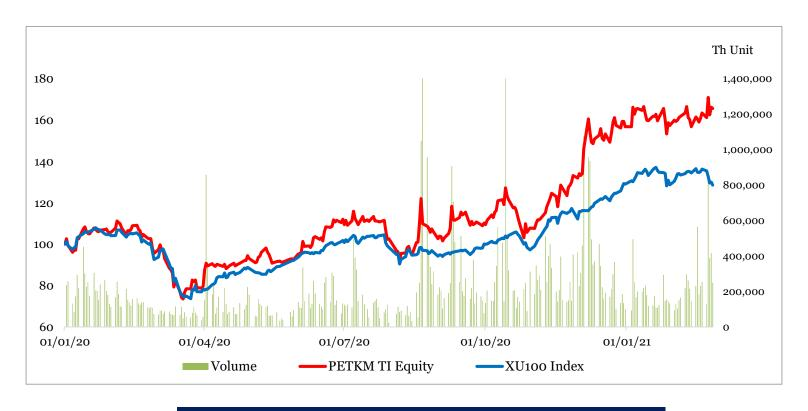


Appendix 1. Petrochemical Complex Flow Chart





Appendix 2. PETKIM Stock Performance



Closing Price as of 31 Dec 2020 (TRY/Share) 4,98TL
Market Cap (TRY mn) TL 12,621
Free Float (%) 49.0%



Disclaimer

This presentation does not constitute or form part of, and should not be construed as, an offer or invitation to subscribe for, underwrite or otherwise acquire, any securities of Petkim Petrokimya Holding A.Ş. (the "Company") or any member of its group nor should it or any part of it form the basis of, or be relied on in connection with, any contract to purchase or subscribe for any securities of the Company or any member of its group nor shall it or any part of it form the basis of or be relied on in connection with any contract, investment decision or commitment whatsoever. This presentation has been made to you solely for your information and background and is subject to amendment. This presentation (or any part of it) may not be reproduced or redistributed, passed on, or the contents otherwise divulged, directly or indirectly, to any other person (excluding the relevant person's professional advisers) or published in whole or in part for any purpose without the prior written consent of the Company.

